## SHALLED

# BREAKER CONTROL TIME DELAY RELAY FOR ARC FLASH PROTECTION

The Shallco CSR is now available with a time delay feature. The Delay Closing or Tripping operation allows personnel the needed time to vacate any potential arc flash boundary.

With a simple press and hold of a front panel button, the relay will change the normal operating mode to time delay (which can be halted and returned to normal state with a subsequent pressing of the delay function button)



The lighted front panel LED's also provides various circuit monitoring along with the Trip Coil Monitor with SCADA output.



## Features:

- Microprocessor Controlled.
- Local Trip or Close with 10 Second Delay (Factory Adjustable) via Push Button.
- Flashing LED to Indicate Pending Operation.
- Standard Mechanical Trip/Close Flag
- Extended Button Press Time (4 5 Seconds) Prevents Accidental Operation.
- Traditional Manual Trip and Close via Pistol Grip.
- Provides Safe On-Site Breaker Operation While Keeping Personnel Outside The "Arc Flash Boundary".
- Standard CSR, LOR, and LSR mounting pattern.
- Simple wiring instructions.
- Includes Features of the Standard CSR.
- Arc Flash Hazard Protection at a reasonable price





P.O. Box 1089 308 Components Drive Smithfield, North Carolina 27577 Phone: 919-934-3135 • Fax: 919-934-3298 Website: www.shallco.com

E-mail: Shallco@shallco.com

### **Specifications:**

### **Electrical**

Continuous Ratings: 30 amperes

**UL Interrupt Ratings:** 25A - 120VAC

15A - 240VAC

6A - 600VAC 3A - 125VDC

1A - 250VDC

Overload Current (50 Ops): 95A - 120VAC

65A - 240VAC

35A - 600VAC

Contact Resistance: 10 milliohms max. Contact hold time: .5-1 second

### Mechanical

Switching: Break-Before-Make (Non-Shorting)

Make-Before-Break (Shorting)

(Standard and Slip Contacts Available)

**Rotor Contact:** Phosphor Bronze, Dual Wiper

**Stationary Contact:** Silver Plated copper with integral screw

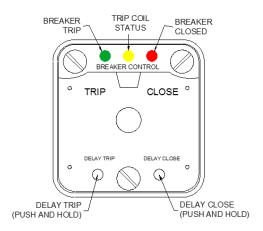
Construction: Closed

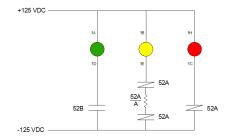
Angle of Throw: Spring Return (45 degree CW and CCW)

### **Operational Voltage/Current:**

125 VDC/6 .5 amps

### LIGHTED PANEL (STANDARD CONFIGUATION)



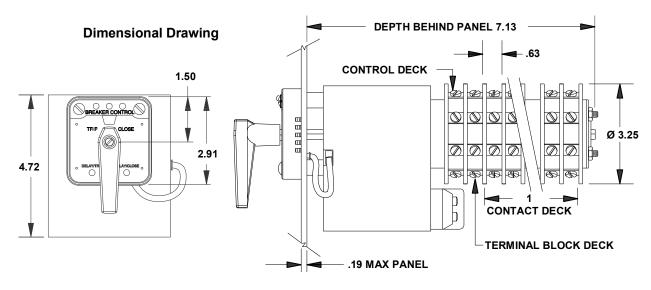


LEFT LED In a typical application, it is used

to monitor a 52B contact

RIGHT LED In a typical Application, it is used to monitor a 52A contact.

CENTER LED In a typical application, it is used as a trip coil monitor.



Rev.: 05/18



P.O. Box 1089 **308 Components Drive** Smithfield, North Carolina 27577 Phone: 919-934-3135 • Fax: 919-934-3298

Website: www.shallco.com E-mail: Shallco@shallco.com